

AIR CONDITIONING

Split Air Conditioner

Model: ASYG07LMCA / ASYG09LMCA / ASYG12LMCA / ASYG14LMCA





































Wall Mounted LMCA Range

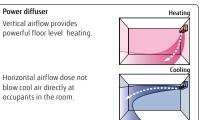
eature

HIgh Efficiency Compact Design





More comfort airflow



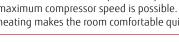


eature

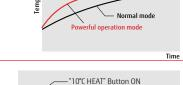
Powerful operation

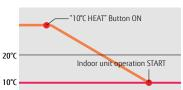
10°C HEAT operation

20 minutes continuous operation by maximum airflow and maximum compressor speed is possible. Rapid cooling and heating makes the room comfortable quickly.



The room temperature can be set to go no lower than 10°C, thus ensuring that the room does not get too cold when not occupied







Low noise mode for outdoor unit

Low noise mode of outdoor unit can be selected by wireless remote controller.







Optional parts

Wired Remote Controller: UTYRVNYM Simple Remote Controller: UTYRSNYM Communication Kit: UTYXCBXZ2

External Connect Kit UTYXWZXZ5 Modbus Interface FJRCMBS1 KNX Interface FJRCKNX1i WiFi Interface FIRCWIFI1

(Must use with Communication Kit below) (Must use with Communication Kit below)

(Must use with Communication Kit above) (Must use with Communication Kit above) (Must use with Communication Kit above)

Feature explanation



Thermostat setting automatically changes according to the temperature to avoid unnecessary cooling and heating



Power diffuser

An additional louver that opens based on monitoring sensors to quickly enhance immediate comfort needs.



Powerful mode

Operation at maximum air flow and compressor speed, and quickly akes the room comfortable.



10°C HEAT operation

The room temperature can be set to go no lower than 10°C, thus ensuring that the room does not get too cold when not occupied.



Low noise mode

Sound noise level of outdoor unit can be selected.



Auto-changeover

The unit automatically switches between heating and cooling modes based on your temperature setting and the room temperature



Up/down swing flaps

The up/down flaps automatically swing up and down.



Automatic fan speed

The micro-computer automatically adjusts the airflow effectively to follow the changes of room temperature.



Auto restart

In the event of a temporary power failure, the air conditioner will automatically restart in the same operating mode as before, once power supply is restored.



Sleep timer The micro-computer gradually changes the room temperature automatically to afford a comfortable night's sleep.





This digital timer allows selection of one of four options: ON, OFF, ON » OFF or OFF « ON



Filter sign

Indicates the filter cleaning period by lamp.



lon deodorization filter

The filter deodorizes by powerfully decomposing absorbed odors using the oxidizing and reducing effects of ions generated by the ultra-fine-particle ceramic.



Apple-catechin filter

The Apple-catechin filter uses static electricity to clean fine particles and dust in the air.




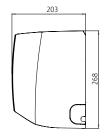
Washable panel

Since the front panel is easy to remove, maintenance is also easy.

(Unit:mm)

Dimensions





Specifications

(TENTATIVE)

	Indoor	ASYG07LMCA	ASYG09LMCA	ASYG12LMCA	ASYG14LMCA
	Outdoor	AOYG07LMCA	AOYG09LMCA	AOYG12LMCA	AOYG14LMCA
Nominal Capacity (kW)	Cooling	2.00 (0.50-3.00)	2.50 (0.50-3.20)	3.40 (0.90-3.90)	4.00 (0.90-4.40)
	Heating	3.00 (0.50-3.40)	3.20 (0.50-4.00)	4.00 (0.90-5.30)	5.00 (0.90-6.00)
JK Total / Sensible Cooling *		1.94 / 1.30	2.42 / 1.59	3.30 / 2.14	3.52 / 2.52
Power Consumption (kW)	Cooling	0.47	0.65	0.97	1.14
	Heating	0.69	0.73	1.02	1.36
ER / COP (Nominal Conditions)		4.30 / 4.38	3.85 / 4.38	3.50 / 3.92	3.52 / 3.66
Pdesign (kW) @ -10°C	Cooling	2.00	2.50	3.40	4.00
	Heating	2.30	2.40	3.50	3.90
EER	Cooling	6.80	7.00	7.00	6.90
COP	Heating (Average)	4.10	4.10	4.00	4.00
Energy Efficiency Class	Cooling	A++	A++	A++	A++
	Heating (Average)	A+	A+	A+	A+
Annual Energy Consumption (kWh/a)	Cooling	103	125	170	203
	Heating	786	820	1225	1365
Moisture Removal	I/h	1.00	1.30	1.80	2.10
Dimensions (HxWxD) mm	Inner	268x840x203	268x840x203	268x840x203	268x840x203
	Outer	535x663x293	535x663x293	535x663x293	540x790x290
Net Weight (kg)	Inner	9	9	9	9
	Outer	21	21	26	34
Room Air Circulation (high) m3/h	Inner	750	750	750	750
	Outer	1670	1670	1830	1800
ower Supply	V-PH-Hz	230 / 1 / 50	230 / 1 / 50	230 / 1 / 50	230 / 1 / 50
ower Supply To		Outdoor	Outdoor	Outdoor	Outdoor
Running Current (A)	Coolina	2.50	3.20	4.60	5.30
	Heating	3.30	3.50	4.80	6.30
tarting Current	A	3.30	3.50	4.80	6.30
uggested MCB/Fuse	A	10	10	10	10
nterconnecting Cable		3 + F	3 + F	3 + F	3 + F
Remote Control Type		Wireless	Wireless	Wireless	Wireless
Sound Pressure (dB(A) Cooling)	Indoor Q/L/M/H	21 / 32 / 40 / 43	21/32/40/43	21 / 32 / 40 / 43	25 / 33 / 40 / 44
	Outdoor H	45	45	50	49
Sound Power (dB(A) Cooling)	Indoor H	59	59	59	60
	Outdoor H	58	58	61	63
Max Pipe Length	m	20	20	20	20
Max Height Difference	m	15	15	15	15
defrigerant Charge	m	15	15	15	15
Additional Refrigerant Charge	g/m	20	20	20	20
Pipe Size (inches)	Gas	3/8	3/8	3/8	1/2
	Liquid	1/4	1/4	1/4	1/4
Operating Range (OC)	Coolina	-10 ~ 43	-10 ~ 43	-10 ~ 43	-10 ~ 43
	Heating	-15 ~ 24	-15 ~ 24	-15 ~ 24	-15 ~ 24
Refrigerant	- incoming	R410A	R410A	R410A	R410A

Cooling/heating capacities are based on the following conditions.

Indoor temperature 23°CDB / 16°CWB Cooling Outdoor temperature 30°C


- Performance test is in accordance with FN14511
- Seasonal efficiency test is on accordance with EN14825
- Sound power test is in accordance with EN12102











•Specifications and design are subject to change without notice for further improvement.

•Actual products' colours may be different from the colours shown in this printed material.

Distributed by:

FUJITSU GENERAL AIR CONDITIONING (UK) LTD

Unit 150 Centennial Park, Centennial Avenue, Elstree, Herts. WD6 3SG www.fujitsu-general.com/uk

> Tel: +44 (0)208 731 3450 Fax: +44 (0)208 731 3451